SERIES MX SAFEMAX 3/2-WAY QUICK EXHAUST SAFETY VALVES

CAMOZZI

Series MX SAFEMAX 3/2-way quick exhaust safety valves



Ports: G1/2





- » According to Machinery Directive 2006/42 / CE
- » Easy integration with Series MX FRLunits
- » Solutions to reach Performance Level E

Series MX SAFEMAX solenoid valves are equipped with an integrated sensor that detects the position of the spool and enables to quickly exhaust the system in case of emergency. The single channel valve is classified in category 2 and can reach Performance level D. The double channel valve is classified in category 4 and can reach Performance level E. Please note: the safety valve is not sufficient, alone, to guarantee the safety function. Its setup requires the use of a monitoring device.

The Machinery Directive (MD) 2006/42 / EC establishes the safety requirements that a machine must respect in order to protect the health of people during its use.

Series MX SAFEMAX solenoid valves comply with ISO 13849-1, regarding the safe design of control systems that perform safety functions.

GENERAL DATA

Construction	modular, compact, spool-type	
Materials	see TABLE OF MATERIALS on the following page	
Ports	G1/2	
Mounting	in-line, wall-mounting (by means of clamps)	
Operating temperature	-5 ÷ +60 °C	
Operating pressure	with internal servo-pilot: 3,5 bar \div 10 bar with external servo-pilot: 0,5 bar \div 10 bar (pilot 3,5 bar \div 10 bar, greater or equal to operating P)	
Flow rate (6 bar)	single version: $1\rightarrow 2 = 5600 \text{ Nl/min } (\Delta P 1) 2\rightarrow 3 = 5000 \text{ Nl/min } (free flow)$ double version: $1\rightarrow 2 = 4100 \text{ Nl/min } (\Delta P 1) 2\rightarrow 3 = 5000 \text{ Nl/min } (free flow)$	
Medium	Filtered air in class 7.4.4 according to ISO 8573-1. In case lubricated air is used, we recommend ISOVG32 oil and to never interrupt lubrication.	
COIL SPECIFICATIONS		
Connection	DIN EN 175 301-803-B	
Voltage	24V DC (±10%) 3,1W (ED 100%)	
SENSOR SPECIFICATIONS		
Connection	with wires, M8	
Voltage	10-28V DC	
Operation	Magnetoresistive	
Type of contact	N.O. PNP	
Max. current	EX version: 200 mA 0,65 W UL version: 100 mA 3 W CE version: 200 mA 5,5W	
COMPLIANCE WITH EN ISO 13849-1 STANDARD		
CONFLIMING WITH EN 130 T3043-T SIMINDARD		

single version: category 2, PLd double version: category 4, PLe

1.000.000 cycles

B10d

Performance level reachable (PL)



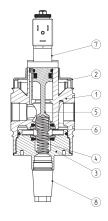
CODING EXAMPLE SINGLE VALVE

MX	2 - 1/2 - V 16 2 0 A B - KK - LH				
MX	SERIES				
2	SIZE				
1/2	PORT 1/2 = G1/2				
V	COMPONENT V = 3/2-way valve				
16	CONSTRUCTION 16 = internal servo-pilot 17 = external servo-pilot				
2	CHANNEL 2 = single				
0	ACCESSORIES 0 = without silencer 1 = with silencer				
Α	SENSOR A = UL sensor, 2 mt cable B = UL sensor, 5 mt cable C = ATEX sensor, 5 mt cable E = CE sensor M8 connector, 300 mm cable				
В	VERSION A = Atex B = UL C = CE				
KK	MOUNTING = without mounting accessories HH = side quick clamps and flanges KK = side wall brackets and flanges				
LH	FLOW DIRECTION = from left to right (standard) LH = from right to left				

Symbols for single version



Series MX SAFEMAX single valve - materials



PARTS	MATERIALS
1 = Body	Aluminium
2 = Covering	POM Polyacetal
3 = Cover	Polyacetal
4 = Lower spring	Steel
5 = Spool	Stainless steel
6 = Cage element	Brass
7 = Solenoid	Steel, brass, PBT, POM
8 = Silencer	Bronze, steel
Seals	NBR, FKM
Sensor	PA body, epoxy resin and PU cable

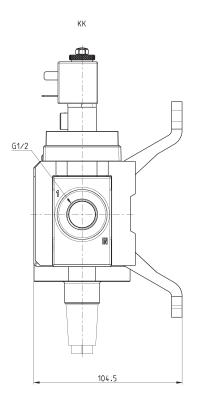


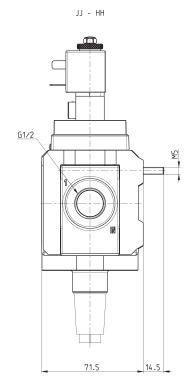
Series MX SAFEMAX single valve - dimensions

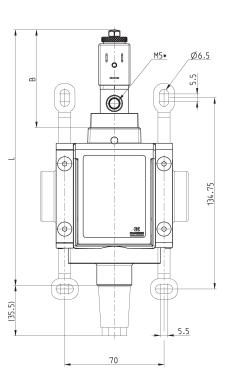


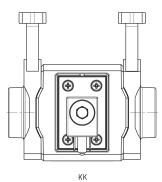
The solenoid valve is supplied complete with sensor and coil $% \left\{ \mathbf{r}_{i}^{\mathbf{r}_{i}}\right\}$

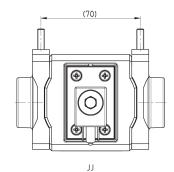
*connection available only with external pilot version

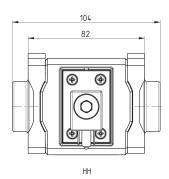












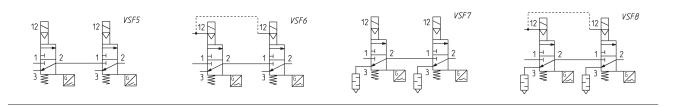
Mod.	L (mm)	B (mm)
MX2-1/2-V162*	175	63
MX2-1/2-V172*	180.5	69



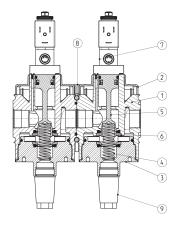
CODING EXAMPLE DOUBLE VALVE

MX	2 - 1/2 - V 16 4 0 A B - KK - LH				
MX	SERIES				
2	SIZE				
1/2	PORT 1/2 = G1/2				
V	COMPONENT V = 3/2-way valve				
16	CONSTRUCTION 16 = internal servo-pilot 17 = external servo-pilot				
4	CHANNEL 4 = double				
0	ACCESSORIES 0 = without silencer 1 = with silencer				
Α	SENSOR A = UL sensor, 2 mt cable B = UL sensor, 5 mt cable C = ATEX sensor, 2 mt cable E = CE sensor M8 connector, 300 mm cable				
В	VERSION A = Atex B = UL C = CE				
KK	MOUNTING = without mounting accessories Z = central wall clamp Y = central wall bracket HH = side quick clamps and flanges JJ = side wall clamps and flanges KK = side wall brackets and flanges				
LH	FLOW DIRECTION = from left to right (standard) LH = from right to left				

Symbols for double version



Series MX SAFEMAX double valve - materials



PARTS	MATERIALS
1 = Body	Aluminium
2 = Covering	POM Polyacetal
3 = Cover	Polyacetal
4 = Lower spring	Steel
5 = Spool	Stainless steel
6 = Cage element	Brass
7 = Solenoid	Steel, brass, PBT, POM
8 = Intermediate flange	PA66
9 = Silencer	Bronze, steel
Seals	NBR, FKM
Sensor	PA body, epoxy resin and PU cable

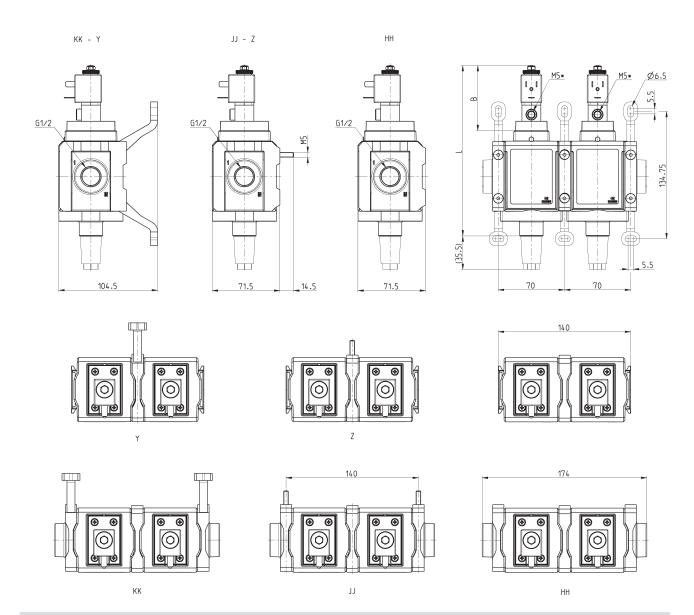


Series MX SAFEMAX double valve - dimensions



The solenoid valve is supplied complete with sensors

*connection available only with external pilot version



Mod.	L (mm)	B (mm)
MX2-1/2-V164*	175	63
MX2-1/2-V174	180.5	69