


Series 2 mechanically operated minivalves

3/2-way Ports M5, cartridge ø 4



Series 2 mechanically operated miniature valves, 3/2-way normally closed, are available with M5 threaded ports or with an integrated super-rapid fitting for Ø 4mm tubes.

The devices are actuated by a plunger, roller/lever or a unidirectional lever.

GENERAL DATA

Constructionpoppet typeValve group3-way/2-position

Materials aluminium body, brass plunger, NBR seals

Mounting by means of screws in the through-holes of the valve body

Ports M5, Ø4mm cartridge

Room temperature 0°C ÷ 60°C Fluid temperature 0°C ÷ 50°C Operating pressure 0 bar ÷ 10 bar

Fluid Filtered air, without lubrication. If lubricated air is used, it is recommended to use ISO VG32 oil.

Once applied the lubrication should never be interrupted.



CODING EXAMPLE

2 3 4 - 94 5

2 SERIES

FUNCTION 3 3 = 3/2-way NC 4 = 3/2-way NO

PORTS 4

4 = cartridge ø 4mm 5 = M5

94

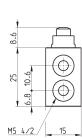
ACTUATION
94 = plunger
95 = lever/roller
96 = unidirectional lever
98 = plunger, panel mounting

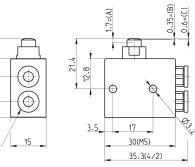
RESETTING 5= spring return 5

Minivalves with plunger



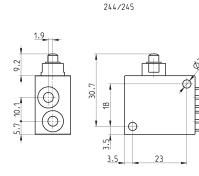
DRAWING LEGEND A = total stroke B = pre-stroke C = effective stroke





234/235







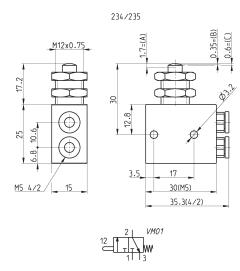
Mod.	Operating pressure (bar)	Flow Qn (Nl/min)	Actuating force at 6 bar (N)	SYMBOL
234-945	2 ÷ 10	60	6	VM01
235-945	2 ÷ 10	60	6	VM01
244-945	2 ÷ 10	60	6	VM03
245-945	2 ÷ 10	60	6	VM03

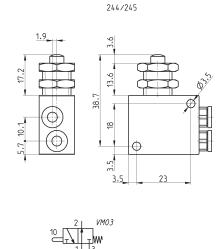


Minivalves with plunger, panel mounting



DRAWING LEGEND A = total stroke B = pre-stroke C = effective stroke



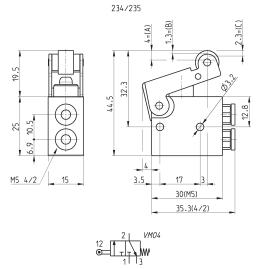


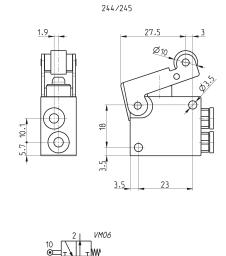
Mod.	Operating pressure (bar)	Flow Qn (Nl/min)	Actuating force at 6 bar (N)	SYMBOL
234-985	2 ÷ 10	60	6	VM01
235-985	2 ÷ 10	60	6	VM01
244-985	2 ÷ 10	60	6	VM03
245-985	2 ÷ 10	60	6	VM03

Minivalves with lever/roller



DRAWING LEGEND
A = total stroke
B = pre-stroke
C = effective stroke





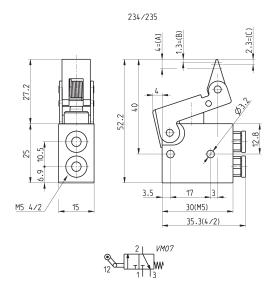
Mod.	Operating pressure (bar)	Flow Qn (Nl/min)	Actuating force at 6 bar (N)	SYMBOL
234-955	2 ÷ 10	60	6	VM04
235-955	2 ÷ 10	60	6	VM04
244-955	2 ÷ 10	60	6	VM06
245-955	2 ÷ 10	60	6	VM06

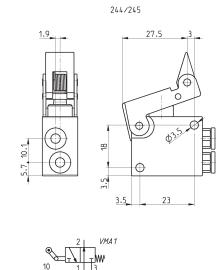


Minivalves, unidirectional lever



DRAWING LEGEND A = total stroke B = pre-stroke C = effective stroke





Mod.	Operating pressure (bar)	Flow Qn (Nl/min)	Actuating force at 6 bar (N)	SYMBOL
234-965	2 ÷ 10	60	6	VM07
235-965	2 ÷ 10	60	6	VM07
244-965	2 ÷ 10	60	6	VMA1
245-965	2 ÷ 10	60	6	VMA1