

# Foot operated pedal Electrical and pneumatic - Series 3 Pneumatic - Series 2

Series 3: G1/4, 5/2-way - NC / NO contacts

Series 2: M5; 4/2 tube; 3/2-way NC



The pedals can be supplied in either a pneumatic or electrical foot operated version. The pneumatic type is available with a 5/2 valve and G1/4 front ports, which allow the fittings and silencers to be assembled conveniently on the front face. A 3/2 operation can be obtained by closing an outlet port.

The electrical type is available with a single-pole changeover contact microswitch and a front wire outlet (PG9). The pedal can be operated as bistable or monostable, by switching the selector placed under the small red protection flap, as shown in the drawing.

#### **GENERAL DATA**

Construction spool-type Valve group 5/2, 3/2 NC way/pos.

- Series 3: alluminium body - stainless steel spool - NBR seals - plastic casing Materials

- Series 2: alluminium body - OT58 poppet - NBR seals.

Ports - Series 3: G1/4 gas - Series 2: M5: tube 4/2.

Ambient temperature 0°C ÷ 50 °C (with dry air at - 10°C)

Medium temperature 0°C ÷ 50 °C

Construction single-pole changeover contact microswitch

Cable entry by means of wire PG9

Protection class

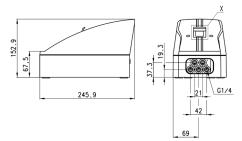
Fluid Filtered air, without lubrication.

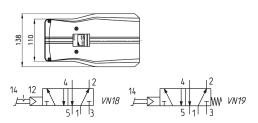
If lubricated air is used, it is recommended to use ISO VG32 oil. Once applied the lubrication should never be interrupted.

## Pneumatic foot operated pedal Series 3



Actuating force at 6 bar = 17N Operating pressure =  $2,5 \div 8$  bar Flow rate = 650Nl/min.

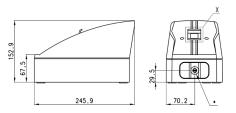


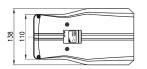


Mod.	Symbol	
354N-925	VN18 - VN19	

#### Electrical foot operated pedal Series 3





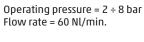


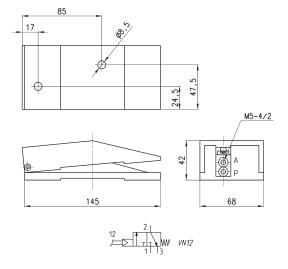


Mod. 3E2-925

## Pneumatic foot operated pedal Series 2







Mod.

234-925 235-925